
To be or not to be social: foraging associations of free-ranging dogs in an urban ecosystem

Sreejani Sen Majumder, Anandarup Bhadra, Arjun Ghosh, Soumitra Mitra, Debottam Bhattacharjee, Jit Chatterjee, Anjan K. Nandi, et al.

acta ethologica

ISSN 0873-9749 Volume 17 Number 1

acta ethol (2014) 17:1-8 DOI 10.1007/s10211-013-0158-0





Your article is protected by copyright and all rights are held exclusively by Springer-Verlag Berlin Heidelberg and ISPA. This e-offprint is for personal use only and shall not be selfarchived in electronic repositories. If you wish to self-archive your article, please use the accepted manuscript version for posting on your own website. You may further deposit the accepted manuscript version in any repository, provided it is only made publicly available 12 months after official publication or later and provided acknowledgement is given to the original source of publication and a link is inserted to the published article on Springer's website. The link must be accompanied by the following text: "The final publication is available at link.springer.com".



ORIGINAL ARTICLE

To be or not to be social: foraging associations of free-ranging dogs in an urban ecosystem

Sreejani Sen Majumder • Anandarup Bhadra • Arjun Ghosh • Soumitra Mitra • Debottam Bhattacharjee • Jit Chatterjee • Anjan K. Nandi • Anindita Bhadra

Received: 6 February 2013 / Revised: 20 July 2013 / Accepted: 25 July 2013 / Published online: 11 August 2013 © Springer-Verlag Berlin Heidelberg and ISPA 2013

Abstract Canids display a wide diversity of social systems, from solitary to pairs to packs, and hence, they have been extensively used as model systems to understand social dynamics in natural habitats. Among canids, the dog can show various levels of social organization due to the influence of humans on their lives. Though the dog is known as man's best friend and has been studied extensively as a pet, studies on the natural history, ecology and behavior of dogs in a natural habitat are rare. Here, we report results of an extensive population-level study conducted through one-time censuses in urban India to understand the foraging associations of free-ranging dogs. We built a model to test if the observed groups could have been formed through random associations while foraging. Our modeling results suggest that the dogs, like all efficient scavengers, tend to forage singly but also form random uncorrelated groups. A closer inspection of the group compositions, however, reveals that the foraging associations are non-random events. The tendency of adults to associate with the opposite sex in the mating season and of juveniles to stay close to adults in the nonmating season drives the population towards specific aggregation. Hence we conclude that to be or not to be social is a matter of choice for the free-ranging dogs, and not a matter of chance.

Electronic supplementary material The online version of this article (doi:10.1007/s10211-013-0158-0) contains supplementary material, which is available to authorized users.

S. S. Majumder · A. Bhadra · A. Ghosh · S. Mitra ·
D. Bhattacharjee · J. Chatterjee · A. Bhadra (⊠)
Behaviour and Ecology Lab, Department of Biological Sciences,
Indian Institute of Science Education and Research—Kolkata,
P.O. BCKV Main Campus, Mohanpur, Nadia 741252,
West Bengal, India
e-mail: abhadra@iiserkol.ac.in

A. K. Nandi

Centre for Ecological Sciences, Indian Institute of Science, Bangalore 560012, India **Keywords** Foraging association · Urban ecology · Free-ranging dogs · Ecoethology

Introduction

The canids are a fascinating family of carnivores that have a wide geographic distribution and are highly diverse in their behavioral patterns. They are the most widespread family of extant Carnivora with at least one species inhabiting every continent except Antarctica, and some species spread over entire continents (Sillero-Zubiri et al. 2004). They display a wide range of social organization, from solitary living like the maned wolf (Chrysocyon brachyurus) to living in monogamous pairs and family units like the red fox (Vulpes vulpes) and arctic fox (Alopex lagopus) to large stable packs showing cooperative hunting and cooperative breeding behavior like the wolves (Canis lupus) (Macdonald 1979; Phillips et al. 2003; Sillero-Zubiri et al. 2004). Among canids, domestic dogs (Canis lupus familiaris) can live at diverse levels of social organization, from singly in households as pets, small groups in farms, to packs in undisturbed habitats like islands (Serpell 1995), thus spanning nearly the entire range of social organization seen in canids. Though the domestic dog is known to have descended from the pack-living wolves, sociality in domestic dogs has long been a matter of debate (Scott and Fuller 1965; Beck 1975; Fox et al. 1975; Kleiman and Brady 1978; Berman and Dunbar 1983; Daniels 1983; Font 1987). In fact, recent research suggests that though dogs are easily domesticated, wolves continuously escape attempts of domestication because of inherent differences of behavior during early development in the two sub species (Lord 2013).

Domestic dogs that are not under direct human supervision and whose activities and movements are not restricted by human activities are termed as free-ranging dogs (Cafazzo et al. 2010). Studies on populations of free-ranging dogs are widely scattered and sparse because in most developed countries, dogs are not allowed to roam free on the streets. In recent years, it has become quite evident that the social organization of free-ranging dogs is regulated by ecological factors that also affect wild canid social systems (Macdonald and Carr 1995). In India, as in several other developing countries, dogs are commonly seen on the streets, especially in urban areas. These dogs are called strays in general, and are not under any human supervision; hence they are more aptly called freeranging dogs (Serpell 1995). They spend their entire lives on the streets as scavengers, and though they are not owned by humans, they are dependent on humans for their sustenance (Vanak and Gompper 2009). These dogs typically have mongrel characteristics, with pointed ears, very short fur, wolf-like pointed faces and often have patch baldness in their coats (ESM Fig. 1). They are an important component of the urban ecology of India, and can be found in not only cities but in towns, villages, and even in forest fringes (Pal et al. 1998; Vanak and Gompper 2009). Hence, they are a very good system model for studies of urban ecology and ethology and for testing models of social organization.

Urban free-ranging dogs have been studied to understand their distribution in cities, towns, and fringe areas mostly in order to address the problem of strays. Jackman and Rowan (2007) has compiled several studies from developing nations in a report on the status of free-roaming dogs and methods of effective control. While some studies report that these dogs are unable to form stable social groups (Beck 1973; Berman and Dunbar 1983; Daniels 1983), others report stable social structures in the free-ranging dogs (Fox et al. 1975; Font 1987; Pal et al. 1998; Bonanni et al. 2010; Cafazzo et al. 2010). It has been argued by Beck (1973) that free-ranging dogs are asocial because the distribution of group sizes in their data matched that of a zero-truncated Poisson distribution (ZTP), as expected in case of a random distribution. Font (1987) made a case against this by stating that matching of the data with a ZTP distribution alone cannot be considered as proof for the dogs not forming stable social groups, and more knowledge of their behavior is necessary to substantiate this claim. We built a model based on Poisson distribution for an expected random distribution of free-ranging dogs in space. We fitted field data from dog censuses conducted in and around Kolkata, India (22°34' N; 88°22' E) to our model to test the hypothesis that free-ranging dogs do not forage in stable social groups, but are distributed randomly in space. Our results throw light on foraging associations of free-ranging dogs in an urban environment and help us to reflect on their social tendencies.

Methods

(1) Sampling We carried out one-time censuses of free-ranging dogs at various urban localities in and around Kolkata (22°34' N, 88°24' E), West Bengal, India during the summer (May–June)

and autumn (August-September) of 2010 and 2012. We sampled from 44 localities in the summer and from 28 localities in the autumn. The autumn months were selected for the census as this is typically the mating season for the dogs in West Bengal (Pal 2011; Sen Majumder et al., in preparation) and the summer was chosen as the non-mating season when juveniles are present. The localities were selected arbitrarily, based on convenience of sampling (could be reached by local transportation facilities), and taking care that they were comparable in terms of human habitation. All localities sampled were residential or a combination of residential and business areas, because we were interested in urban dogs that live around human habitation. The absolute areas of the localities were quite variable, because the time of the census was fixed between 1600-1800 h and the observers had to cover the entire area within this time. This time was chosen as we had observed that dogs are active at this time of the day, and are typically out foraging (unpublished data), and daylight was available at this time, enabling recording of the dogs from a distance. The areas selected typically were welldefined municipal blocks, or were part of a larger block bounded by arterial roads.

Each census was carried out in a single day. The day before the actual census, a map of the locality was prepared with all roads and streets in the area using Google maps (http:// maps.google.co.in/). Then, the observer visited the concerned area and walked on these roads, marking the positions of the following as and when these were seen: (1) waste bins, (2) vats and dumps (3) food stalls (typically open roadside shanties and small shops) (4) food shops and restaurants (5) markets, and (6) water sources like open taps, open tanks, etc. The map thus prepared was used for the sampling of dogs the next day (ESM Table 1), when the observer walked along the roads and recorded any dog that was sighted, marking its approximate position on the map (Fig. 1). For each dog, we recorded the time of sighting, the sex (by observing the genitalia), age class (pups, juveniles, or adults, based on size and genital structures) of the dog (Morris 1987), and whether it was single or in a group. Sexes could not be determined for a few pups and for a small number of adults that were found to be squatting. If the dog was in a group, we also noted the group size (including the concerned dog). Groups are defined as two or more dogs that were seen to show affiliative interactions like allogrooming, nuzzling, playing, walking together, sharing food, etc., or dogs that were resting peacefully within about 3 ft of each other. Several roads had to be walked multiple times in order to cover the entire area, but we recorded dogs on a road only the first time we walked on it, in order to avoid re-sampling. For a subset of the data, we calculated the area of each locality using Google maps (http://www.daftlogic.com/projects-googlemaps-area-calculator-tool.htm) by selecting the boundaries of the locality. This could not be done for some areas as a clear area map was not available through Google maps, and the maps had been drawn manually. StatisticXL version 1.8,

Author's personal copy

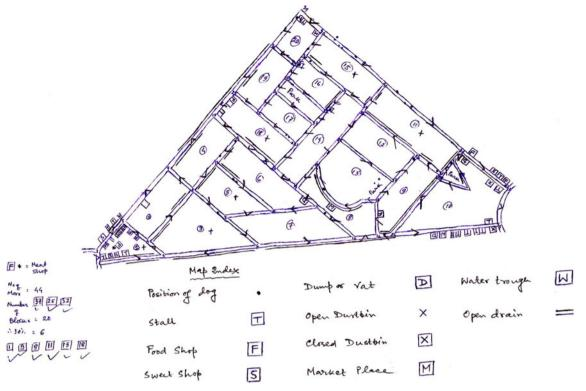


Fig. 1 An example of a map used for sampling (part of B-6 block of Kalyani). The *arrows* show the path followed for conducting the census, and various resources are marked using the index given at the bottom of the map

STATISTICA release 7.0 and the statistical environment R (R 2008) were used for the statistical analysis.

(2) Modeling We built a model for the random distribution of the dogs in space and checked the model with our data. Let us assume X_i is the number of dogs in a group, O_i is the frequency with which X_i dogs are observed in a group, and P(x) is the probability of x dogs to be found in a group if dogs are distributed randomly over space. Then, the probability distribution P(x) is expected to follow a Poisson distribution, under which, the occurrence of any dog in a group does not depend on the occurrences of the other dogs in that group, thus, the number of dogs found in the groups are uncorrelated. Since the dogs were sampled randomly over an area and whenever a dog or a group of dogs were sighted was noted down, so the situation of getting the data of group size zero never arose, hence the "zero" event is missing from the distribution. Therefore, we use the ZTP distribution which is of the form

$$P(x) = \frac{e^{-\lambda} \cdot \lambda^x}{x!} \cdot \frac{1}{1 - e^{-\lambda}}$$

where λ is the single parameter characterizing the distribution. The mean of the distribution is $\mu = \lambda/(1 - e^{-\lambda})$, and the parameter λ can be estimated from the equation $\mu = \langle X_i \rangle$, thereby equating the sample mean $\langle X_i \rangle$ with the population mean (Cohen 1960). If E_i is the expected frequency of groups containing X_i dogs, then $E_i = N \cdot P(X_i)$, where $N = \sum_i X_i O_i$, i.e. the total frequency of the dogs.

In order to test the goodness of the fit of the data with the ZTP distribution, we used the χ^2 test. The test does not work well when expected frequencies are very small (Cochran 1952, 1954) and when testing at α =0.05, the acceptable frequency level is 1.0 (Roscoe and Byars 1971). So, the last few minimum categories of the tail of the distribution were pooled together in order to obtain the tabulation having all expected frequencies greater than 1.0 (Cochran 1952; Zar 2009). Now if the new number of categories becomes *k*, the degree of freedom for the statistical test consequently becomes $\nu = k - 1 - 1$, an extra *df* is lost due to the estimation of the parameter of the distribution from the data.

Results

A total of 655 dogs were sampled from the 44 locations in the summer of which 305 were males, 331 were females, and 19 were of unknown sex. In the autumn, 360 dogs were sampled from the 28 locations, of which 163 were males, 189 were females, and 8 were of unknown sex. Sex could not be determined for a few pups and for a small number of adults that were found to be squatting. The sex ratio in our sample did not deviate from 1:1 in either season (*t* test; *t*=-1.120, *df*=43, p=0.269 for the summer and *t*=-2.019, *df*=27, p=0.053 for

the autumn). We pooled the pups (0-3 months) and juveniles (3-9 months) into the category of juveniles as the real ages of the dogs were not known, and we only had eye estimation records. The population comprised of 24 ± 19 % juveniles in the summer, which was significantly higher than the proportion of juveniles (18 \pm 19 %) in the autumn (Mann Whitney U test, U=880.00, df=44, 28, p=0.002). The total area covered in a census was quite variable as some areas were denser, with more streets and alleys than others. The mean area covered in a census was 0.09 ± 0.04 sq.km (N=28) in the summer, with a mean dog density of 0.77 ± 0.42 dogs per acre and 0.16 ± 0.09 sq.km (N=22) in the autumn, with a mean dog density of 0.34 ± 0.20 per acre. While the average area covered in a census was significantly higher in the autumn (Mann–Whitney U test, U=477.0, df=22, 28, p=0.001), the density of dogs was significantly higher in the summer (Mann-Whitney U test, U=518.5, df=22, 28, p<0.001). The mean number of fixed resources present in an area, including open and closed dust bins, dumps, food stalls, restaurants, and water sources was comparable between the summer and the autumn censuses (Mann–Whitney U test, U=685.0, df=43, 28, p=0.334). Eleven of the sampled sites did not have a market within it, but the number of dogs in areas with and without markets were comparable (Mann-Whitney U test, U=200.5, df=11, 32, p=0.501). In the summer, the number of dogs in an area did not scale with the number of resources present in it (simple linear regression, $R^2 = 0.030$, $F_{1,41} = 1.276$, p = 0.265), unlike in the autumn (simple linear regression, $R^2=0.155$, $F_{1,26}=4.771$, p=0.038) (Fig. 2).

We counted the number of times O_i that the dogs were observed in a group of size X_i and named the dogs of various group sizes as solitary (size 1), paired (size 2), triad (size 3), and groups (size 4 or more). For both the seasons, we considered

Dogs

0

10

Summer

20

Autumn

30

Resources

40

Linear (Summer)

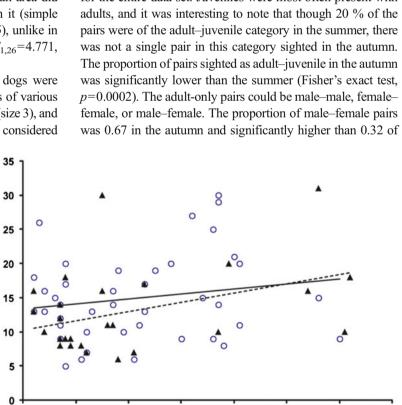
50

60

----- Linear (Autumn)

70

Fig. 2 A scatter plot showing the number of resources and the number of dogs recorded in each census in both the seasons (summer: circles and autumn: triangles). The linear regression lines for both seasons are also given



the proportions of dogs present in each of the groups and also in the pooled group of size 4 or more. Thus, 47.78±18.63 % of the individuals were sighted as solitary during the summer, while 40.28 ± 20.75 % of the population was found to be solitary in the autumn. While there were significantly more dogs in group size 1 as compared to the other group sizes in the summer, in the autumn, the proportion of singles and pairs were comparable, and significantly higher than both the triads and higher groups (Table 1). We repeated the analysis by removing the juveniles from the data set, thereby considering only the adults, for both seasons. We found that by removing the juveniles from the data set, the percentage of solitary dogs changed to 57.85±26.28 % in the summer and 41.40±21.49 % in the autumn. In the summer, the removal of the juveniles from the data set caused a significant change in the proportion of solitary dogs (Wilcoxon matched pairs test, t=144.0, N=44, p<0.0001) and triads (Wilcoxon matched pairs test, t=198.0, N=44, p=0.017). There was no significant change in the proportions of dogs in any of the other categories, either in the summer or the autumn when the juveniles were removed (Fig. 3; ESM Table 2).

Since the removal of the juveniles from the population was leading to significant changes in part of the grouping pattern, we looked at the composition of the groups in both the seasons for the entire data set. Juveniles were most often present with

 Table 1
 Summary of the comparisons between the four kinds of group sizes in the two seasons using Wilcoxon matched-pairs test. All comparisons are within a season between group sizes

Comparisons	Summer (N=44)		Autumn (N=28)	
	t	р	t	р
Solitary vs paired	124	< 0.0001	163.50	0.4740
Solitary vs triad	84	< 0.0001	81.00	0.0070
Solitary vs grouped	47.50	< 0.0001	11.00	< 0.0001
Paired vs triad	366.50	0.1510	106.50	0.0270
Paired vs grouped	224.50	0.0020	10.00	< 0.0001
Triad vs grouped	304.50	0.0740	64.00	0.0030

the summer (Fisher's exact test, p=0.0006). The proportions of male-only pairs and female-only pairs did not vary in the two seasons (Fisher's exact test, p=0.563 and 0.425, respectively; Fig. 4a). Interestingly, 47 % of the juveniles were sighted as singles in the autumn, which was significantly higher than the proportion of juveniles sighted as singles (28 %) in the summer (Fisher's exact test, p=0.004). Juveniles present with males did not vary in proportion between the seasons (Fisher's exact test, p=0.082), but the proportion of juveniles with females was higher in the summer (Fisher's exact test, p=0.024). In both seasons, about one third of the juveniles were sighted in juveniles-only groups, unaccompanied by any adults. Juveniles present in mixed sex groups of adults did not vary significantly in proportion between the two seasons (Fisher's exact test, p=0.380; Fig. 4b).

The modeling exercise yielded dog distributions in the above grouping categories for the summer and autumn, both with and without the juveniles. For the summer data, the distribution of dogs in different grouping categories did not fit the zero-truncated Poisson distribution when we considered the entire data set (χ^2 =29.528, df=3, $\chi^2_{0.05,3}$ =7.815), but was found to agree with the expected ZTP distribution when the juveniles were removed from the data set (χ^2 =4.414, df=2,

Fig. 3 Mean and S.D. of the proportion of adult dogs found as solitary, in pairs, triads and in groups of four or more in the two seasons. Comparisons are between categories, within a season, using Wilcoxon matched pairs test (significance at p < 0.05)

 $\chi^{2}_{0.05,2}$ =5.991). When we carried out similar operations on the autumn data, the distribution fitted well into the ZTP distribution for both the whole data set (χ^{2} =3.470, df=3, $\chi^{2}_{0.05,3}$ =7.815) and the one with the juveniles removed (χ^{2} =2.064, df=3, $\chi^{2}_{0.05,3}$ =7.815). Thus, the dogs appeared to be randomly distributed in space at the time of foraging, unless they were with juveniles.

Discussion

Free-ranging dogs have been reported to have a male-biased sex ratio in USA and Europe (Beck 1973; Daniels 1983; Daniels and Bekoff 1989). Beck (1973) suggested that males are taken more often as pets, and since most urban feral dogs are those that have been abandoned or have run away from domestication, the sex ratio in the feral population is biased. Moreover, females might be killed in order to reduce breeding, or may be selectively abandoned as pups. However, these results pertain to "feral" dogs with an immediate history of domestication, and could be quite different behaviorally from the Indian freeranging dogs. Pal (2008) reported a male-biased sex ratio of the free-ranging dogs in Katwa, West Bengal, India, both at birth and among the adult population from a study conducted on six bitches and their pups. However, in our population-level study conducted over 71 localities, the sex ratio did not deviate significantly from 1:1 in a total sample size of 1,015 dogs. It is possible that male pups are indeed adopted as pets preferentially, and this leads to the evening out of the sexes in the population, in spite of the male-biased sex ratio at birth.

Dogs are known to breed twice a year (Morris 1987), though an individual bitch usually comes into heat once every year. The free-ranging dogs in West Bengal primarily mate in the autumn (Pal 2011) but we have also observed some matings in the late spring (April–May, Sen Majumder and Paul, unpublished data). The gestation period in dogs is approximately 2 months (Morris 1987), and thus, when they mate in the autumn, the pups are born in the winter, resulting

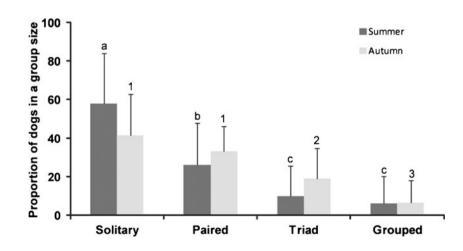
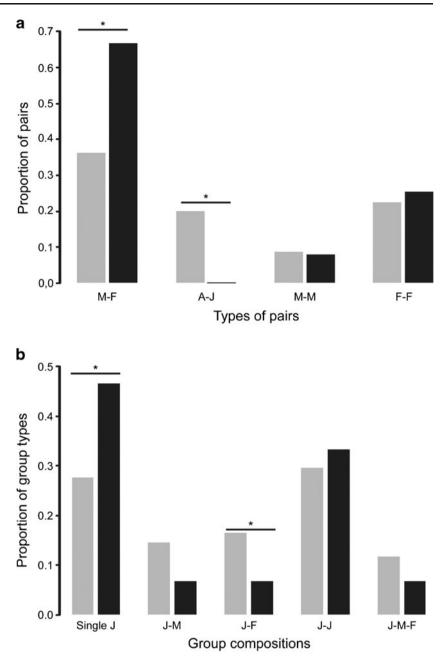


Fig. 4 a The distribution of the proportions of the different kinds of pairs observed in the summer (*gray bars*) and autumn (*black bars*). b The distribution of the proportions of different group compositions (all group sizes other than single combined together) in which the juveniles are distributed in the summer (*gray bars*) and autumn (*black bars*). A adults, J juveniles, M males, F females. Statistically significant differences are indicated by asterisk (*)



in a large number of juveniles in the population during the summer. The juveniles are typically in the post-weaning phase (3–9 months), and are not restricted to the shelters. Since this study was conducted in May–June and August–September, it was unlikely that pups born due to matings in the spring would have been present in the summer data. In the autumn, such pups, if any, would also be close to the weaning stage of 10 weeks (Paul et al., under review), and would not be restricted to the shelters (Pal 2008). Hence, at the time of our census, we were likely to find them on the streets with the adults, and chances of missing them were low.

We were primarily interested in studying the distribution of the dogs during their active period, i.e., when they are likely to forage. The urban free-ranging dogs are scavengers living in a highly competitive environment, where resources can be quite diffused and unstable. It is known that the spatial distribution and social organization of animals are affected by the distribution of key resources (Macdonald 1983; Johnson et al. 2002). In our study, the dog numbers in an area were not dependent on the number of available resources in the summer, but scaled with the number of resources in the autumn. This difference in the relationship between dog numbers and resource availability between the two seasons could be attributed to the higher proportion of juveniles in the summer and the fact that reproduction in an unstable environment is not expected to scale with resource availability. The higher density of dogs in the summer as compared to the autumn was also probably observed because the dog numbers increased in the summer due to the births in the winter, and by the autumn, the population had stabilized after the initial stage of high mortality of juveniles. However, since the resources that the dogs depend on range from large dumping sites to friendly humans, number alone is perhaps not a very good estimate of resource abundance and richness of an area. Currently, we are carrying out detailed observations of dog behavior at feeding sites to better understand the pattern of resource utilization by the free-ranging dogs and how this affects their social behavior. Such data, in combination with data from censuses carried out over large areas would not only provide an insight into the resource utilization pattern and social organization of the freeranging dogs, but will also allow us to use the dogs as a model system to test theories like the resource dispersion hypothesis (Macdonald 1983, Johnson et al. 2002) with field data.

Dogs are known to have descended from wolves that live and hunt in packs, and have been shown to be social in several studies (Font 1987; Pal et al. 1998; Cafazzo et al. 2010). In our model, the distribution of the dogs in space fitted the ZTP distribution for the autumn data when the entire data set was considered, as well as when the juveniles were removed from the population. For the summer, the distribution fitted the ZTP only when the juveniles were removed from the data set. These results suggest that the dogs form random uncorrelated groups at the time of foraging, as reported earlier by Beck (1973), so that the probability of a new dog joining a group is independent of the presence of the existing dogs in that group. An alternative to this could only be one of the following two situations. The distribution can be biased towards uniformity, such that the occurrence of one dog in a group impedes that of the second dog in that group. In this case, we would obtain repulsed, and thus, negatively correlated groups of dogs and thereby could call them asocial. The second alternative is that the population is biased towards aggregation or clustering. Here, the probability of the occurrence of the first dog in a group enhances the probability of occurrence of the second one in that group, therefore developing a positive correlation among the dogs. The second case is indeed what is observed in the summer data when juveniles are present-they prefer to stay with the adults, thus making the distribution contagiously non-random.

On closer examination of the group compositions, we realized that though the global nature of the distribution appeared to be random, the composition of the groups were not so random after all. There was a clear preference for adult male–female pairs in the mating season and a preference for foraging singly in the non-mating season, suggesting that the dogs try to avoid competition over foraging, but also may choose to forage in association with preferred partners in certain contexts, like mating and parental care. This is borne out by the fact that though nearly half of the dogs were sighted as solitary, this fraction was not constant in the two seasons. The proportion of solitary dogs was higher than all the other categories in the summer, but in the autumn this proportion, though still nearly 40 %, was comparable to that of the pairs. Hence, during the mating season, the dogs tended to be together more often than during the non-mating season, even at the cost of facing competition over food. This intriguing pattern in group dynamics suggests that the distribution of resources and competition over them might be playing key roles in determining the social interactions that shape groups in the free-ranging dogs. We should remember that the study was conducted during the time of day when the dogs are usually active, and the distribution studied here refers only to the associations during foraging, which might be very different from the grouping at the time of resting or territory defense, as suggested by Font (1987). In fact, our observations suggest that the dogs tend to defend territories in groups which they also adhere to during resting, but tend to forage in smaller subgroups or singly (Das and Bhadra, in preparation). Hence, we can be all the more certain that the associations seen during foraging are a result of the choices of the individuals, and not random associations of unfamiliar dogs, as the case might be if the dogs are indeed randomly distributed in space. We confirm through our model that the distribution of the free-ranging dogs in space during foraging has a globally random nature, but local associations are indeed an outcome of individual preferences to accept competition and yet stay in a group or to be solitary to avoid competition and thereby also give up the advantages of being social.

Acknowledgments This work was supported by grants from the Council for Scientific and Industrial Research, India and the Indian National Science Academy to AB, and by IISER-Kolkata. AKN carried out the modeling and all the remaining authors conducted spot censuses in different locations and times, and appear in the list of authors according to the volume of work done in the field. AB supervised the work and co-wrote the paper with AKN. AKN wishes to thank Dr. Kunal Bhattacharya, Birla Institute of Technology and Science, Pilani, India for his valuable feedback on the modeling part. The authors are grateful to Prof. Raghavendra Gadagkar, Indian Institute of Science, Bangalore, India and four anonymous referees for their inputs on earlier versions of this manuscript.

References

- Beck AM (1973) The ecology of stray dogs: a study of free-ranging urban animals. York Press, Baltimore
- Beck AM (1975) The ecology of "feral" and free-roving dogs in Baltimora. In: Fox MW (ed) The wild canids. Van Nostrand Reinhold, New York, pp 380–390
- Berman M, Dunbar I (1983) The social behavior of free-ranging suburban dogs. Appl Anim Ethol 10:5–17
- Bonanni R, Cafazzo S, Valsecchi P, Natoli E (2010) Effect of affiliative and agonistic relationships on leadership behaviour in free-ranging dogs. Anim Behav 79:981–991
- Cafazzo S, Valsecchi P, Bonanni R, Natoli E (2010) Dominance in relation to age, sex, and competitive contexts in a group of freeranging domestic dogs. Behav Ecol 21(3):443–455

- Cochran WG (1952) The χ^2 test for goodness of fit. Ann Math Statist 23:315–345
- Cochran WG (1954) Some methods for strengthening the common χ^2 test. Biometrics 10:417–451
- Cohen AC (1960) Estimating the parameter in a conditional Poisson distribution. Biometrics 16:203–211
- Daniels TJ (1983) The social organization of free-ranging urban dogs. I Non-estrous behaviour Appl Anim Ethol 10:341–363
- Daniels TJ, Bekoff M (1989) Population and social biology of freeranging dogs. Canis familiaris J Mammal 70(4):754–762
- Font E (1987) Spacing and social organization: urban stray dogs revisited. Appl Anim Ethol 17:319–328
- Fox MW, Beck AM, Blackman E (1975) Behavior and ecology of a small group of urban dogs (*Canis familiaris*). Appl Anim Ethol 1:119–137
- Jackman J, Rowan A (2007) Free-roaming dogs in developing countries: the public health and animal welfare benefits of capture, neuter, and return programs. In: Deborah S, Andrew R (eds) State of the Animals IV. Humane Society Press, Washington, D.C, pp 55–78
- Johnson DDP, Kays R, Blackwell PG, Macdonald DW (2002) Does the resource dispersion hypothesis explain group living? Trends Ecol Evol 17(12):563–570
- Kleiman DG, Brady CA (1978) Coyote behaviour in the context of recent canid research: problems and perspectives. In: Beckoff M (ed) Coyotes: biology, behavior and management. Academic, New York, pp 163–188
- Lord K (2013) A comparison of the sensory development of wolves (Canis lupus lupus) and dogs (Canis lupus familiaris). Ethol 119(2):110–120
- Macdonald DW (1979) The flexible social system of the golden jackal (*Canis aureus*). Behav Ecol Sociobiol 5:17–38
- Macdonald DW (1983) The Ecology of carnivore social behaviour. Nat 301:379–384
- Macdonald DW, Carr GM (1995) Variation in dog society: between resource dispersion and social flux. In: Serpell J (ed) The domestic

dog: its evolution, behaviour and interactions with people. Cambridge University Press, Cambridge (UK), pp 199–216

- Morris D (1987) Dogwatching. Three Rivers Press, New York
- Pal SK (2008) Maturation and development of social behaviour during early ontogeny in free-ranging dog puppies in West Bengal. India Appl Anim Behav Sc 111:95–107
- Pal SK (2011) Mating system of free-ranging dogs (*Canis familiaris*). Intl J Zool 2011:1–10
- Pal SK, Ghosh B, Roy S (1998) Agonistic behaviour of free-ranging dogs (*Canis familiaris*) in relation to season, sex and age. Appl Anim Behav Sc 59:331–348
- Phillips M, Henry VG, Kelly BT (2003) Restoration of the Red Wolf. In: Mech D, Boitani L (eds) Wolves: behavior, ecology, and conservation. University of Chicago Pres, Chicago IL, pp 272–288
- R Development Core Team (2008) R: A language and environment for statistical computing. R Foundation for Statistical Computing, Vienna, Austria. ISBN 3-900051-07-0, URL: http://www.R-project.org. Accessed 1 Feb 2010
- Roscoe JT, Byars JA (1971) Sample size restraints commonly imposed on the use of the chi-square statistics. J Ame Statist Assoc 66:755–759
- Scott JP, Fuller JL (1965) Genetics and the social behavior of the dog. University of Chicago Press, Chicago
- Serpell J (1995) The domestic dog: its evolution, behavior, and interaction with people. Cambridge UP, Cambridge
- Sillero-Zubiri C, Hoffmann M, Macdonald DW (eds) (2004) Canids: foxes, wolves, jackals and dogs: status survey and conservation action plan, second edition IUCN Canid Specialist Group. Gland, Switzerland and Cambridge UK
- Vanak AT, Gompper ME (2009) Dietary niche separation between sympatric free-ranging domestic dogs and Indian foxes in central India. J Mamm 90:1058–1065
- Zar JH (2009) Biostatistical Analysis, Fourth Edition. Prentice Hall, Upper Saddle River